

Applications

Conferences

Conferences is used to setup conference rooms with a name, description, and optional pin number.

Note

For advanced conferencing use Apps -> Conference Center

Conferences

VIEW ACTIVE

Conferences is used to setup conference rooms with a name, description, and optional pin number.

Name	Extension	Profile	Order	Enabled	Description
8081	8081	ultrawideband	0	True	
8082	8082	ultrawideband	0	True	

Conference Settings

Conferences Add

BACKVIEWSAVE

Conferences is used to setup conference rooms with a name, description, and optional pin number.

Name

Daily Conference

Enter the conference name.

Extension

55512

Enter the conference extension number.

Pin Number

Optional pin number to secure access to the conference.

Profile

default

a collection of settings for the conference.

Flags

wait-mod

wideband

ultrawideband

cdquality

page

Flags. examples: mute|deaf|waste|moderator

Order

Enabled

true

Select whether to enable or disable the conference.

Description

Enter the description.

SAVE

- **Name:** Name for the conference.
- **Extension:** The number for the extension the user will dial.(Be sure it doesn't exist before creating it.)
- **Pin Number:** If you want to add a layer of security to enter the conference.

Applications

◦ Profile:

- Default- The default audio quality rate and video.
- wait-mod- Wait Mod setting.
- wideband- Wideband audio quality rate and video.
- ultra-wideband- Ultra wideband quality rate and video.
- cdquality- CD Quality rate and video.
- page- Page setting.
- **Flags:** mute|deaf|waste|moderator (Other values are available also)
- **Order:** The order of the conference.
- **Enabled:** If the conference is enabled.
- **Description:** A way to organize what the conference purpose is.

Enable Conferences

By default Conferences use to be hidden from the menu.








- To add Conferences to the menu goto **Advanced > Menu Manager** and click the pencil edit icon on the right
- Then click the pencil edit icon on the right of **Conferences**

Conferences	superadmin	internal	True		
-------------	------------	----------	------	---	---

- Select from the **Groups** dropdown list superadmin and click **add** then **save**

Menu Item

BACK SAVE

Title	Conferences 
Link	/app/conferences/conferences.php
Target	Internal 
Icon	 
Parent Menu	Apps 
Groups	 
Protected	<div>admin agent public superadmin user</div> <div>the menu item from being removed by 'Restore Default'.</div>
Description	

SAVE

Unieke FAQ ID: #4013

Auteur: Helpdesk

Laatst bijgewerkt:2022-10-31 01:13