








# Applications

## Conference Controls

Call controls enable ability to assign digits to actions. They can be used to mute, unmute, or other actions during the conference call.

### Conference Controls

Call controls enable ability to assign digits to actions. They can be used to mute, unmute, or other actions during the conference call.

Name	Enabled	Description	
default	true		 
moderator	true		 
page	true		 
			


























- Click the edit icon on the right to adjust the control
- Click the plus to create a new control set

## Default Conference Control

### Conference Control

Name	<input type="text" value="default"/>
Enter the conference control name.	
Enabled	<input type="text" value="true"/>
Set the status of the control.	
Description	<input type="text"/>
Enter the description.	

### Controls

Digits	Action	Data	Enabled	
	mute		true	 
	deaf mute		true	 
9	energy up		true	 
8	energy equ		true	 
7	energy dn		true	 
3	vol talk up		true	 
2	vol talk zero		true	 
1	vol talk dn		true	 
6	vol listen up		true	 
5	vol listen zero		true	 
4	vol listen dn		true	 
	hangup		true	 
				

# Applications

Unieke FAQ ID: #4015

Auteur: Helpdesk

Laatst bijgewerkt: 2022-10-31 01:13